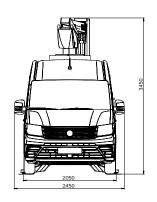
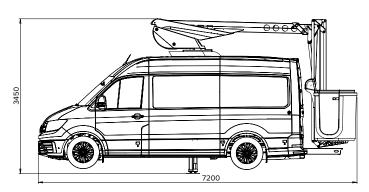
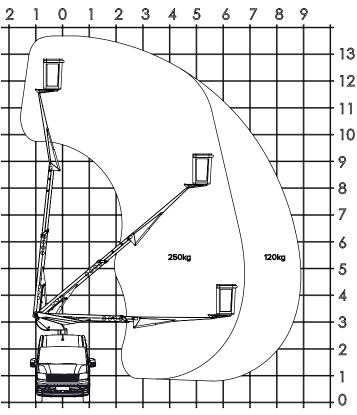




MOUNTED ON A VW CRAFTER 5T SWB H2 RWD.















FEATURES

- *E-Drive* our self-charging hybrid electric system
- CAN bus control system with remote connectivity
- 'Fit and forget' bushes no greasing required
- Operator feedback for fault diagnostics
- Ergonomic curved basket for greater space
- Insulated harness anchors for low voltage protection
- Auxiliary electric power pack in case of main pump failure
- Ground controller with 5m of wander lead.

... Other options available on request.

Max. lateral outreach 250kg	7.0m
Max. lateral outreach 120kg	8.9m
Tail swing	Inside vehicle mirrors
Control type	Digital
Gross payload Indicative of standard platform, no options	1400kg
Net payload Indicative of 2 persons in vehicle	1240kg





